

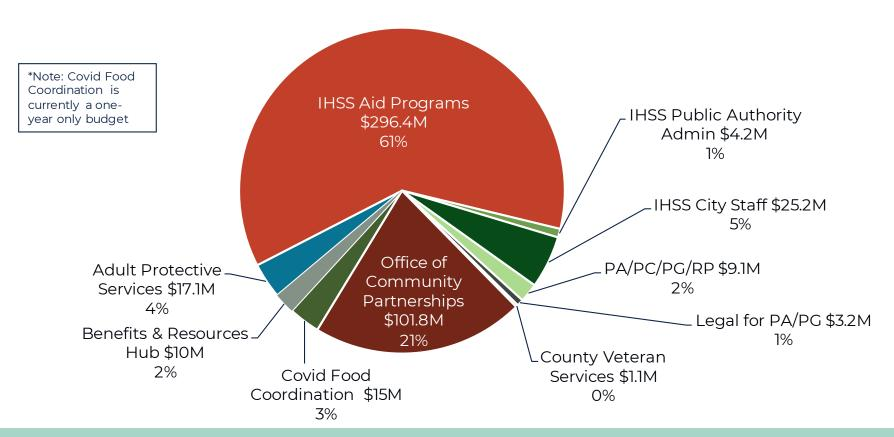
DAS FY23-24 & FY24-25 Budgets

Human Services Agency
Department of Disability and Aging Services
Presentation to the DAS Commission

February 1, 2023

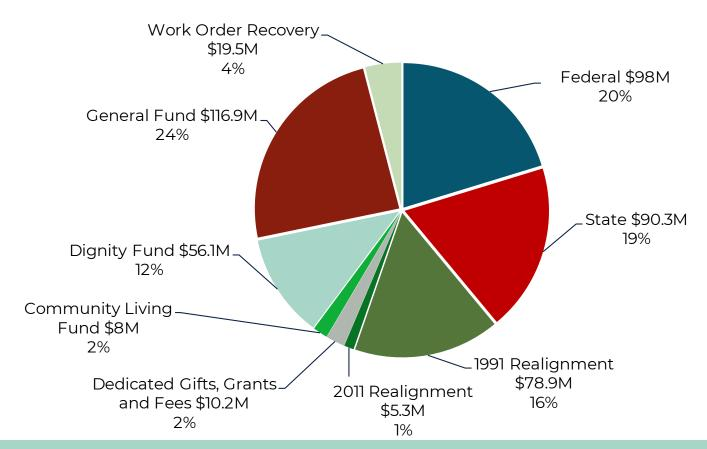


DAS FY22-23 Original Budget by Program \$483.2 M



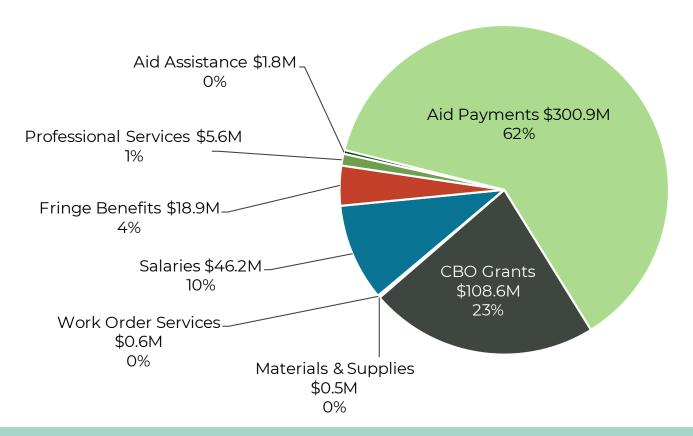


DAS FY22-23 Original Budget By Sources \$483.2 M





DAS FY22-23 Original Budget by Category \$483.2 M





Mayor's FY23-24 & FY24-25 Budget Projections

Citywide Projected Shortfall (in Millions)	FY23-24	FY24-25
Total Revenue Decrease	(29.2)	(24.7)
Baselines & Reserves: Salary & Benefits: Citywide Operating Budget Costs*: Departmental Costs: Total Expenditures – Decrease / (Increase)	(49.8) (55.0) (78.5) <u>11.7</u> (171.6)	(96.3) (169.6) (199.5) (37.3) (502.8)
Total Deficit	(200.8)	(527.5)

^{*}Citywide Uses include: general operating increases (e.g. minimum wage, utility rates, and debt service)



Mayor's Budget Drivers

- City projects \$728 M budget deficit over the next two fiscal years
 - Slowed revenue growth
 - Especially in City's largest tax bases property, business & transfer taxes
 - Decline in commercial & residential property values; high office vacancy rate
 - Increased expenses
 - Inflation, rising interest rates, higher pension and health care costs
 - Assumes fully funding 10-year capital plan & new baseline for schools
 - Loss of temporary Federal Covid-19 relief funding
- Salary and Benefits assumes CPI-based wage increases in future years on open labor contracts (3.56% in FY 23-24, 2.62% in FY 24-25)
- Much will depend on the City's continued recovery & revitalization efforts



Mayor's Budget Instructions

- Departments asked to reduce General Fund budgets by 5% in FY 23-24 and 8% in FY 24-25; for HSA this translates into:
 - \$2 million in FY 23-24
 - \$3.2 million in FY 24-25
- Prioritize filling positions in core services which will support local economic recovery, but reclassifying or holding vacant the nonessential
- Budgets should reflect the Mayor's priorities, which include:
 - Continued focus on public safety, homelessness & mental health
 - Restoring vibrancy of the City, especially downtown
 - Delivering on accountability and equity in City spending
- Prepare for conditions to worsen & instructions to be revised



State/Federal Budget & HSA approach

- State budget picture also worsened over the past year
 - \$22.5 B shortfall expected in FY 23-24 largely as a result of lower revenues
 - State maintains and in some instances grows modestly in line with expected caseload growth – core funding in social services programs
 - Uncertainty remains, but State budget reserves are not tapped as part of the Governor's proposal, preserving that lever if needed
- Withdrawal of Federal pandemic-relief funding adds budgetary pressure across the City, including some HSA programs
- HSA will seek to maintain critical client services, maximize existing and leverage new - revenue opportunities, and repurpose existing positions in order to meet demand



DAS Caseloads

Program	FY 2021-22
Adult Protective Services	Clients: 5,745 Reports of abuse: 7,952
County Veterans Service Office	Clients: 2,382
In-Home Support Services (All unique clients served during the fiscal year)	Clients: 27,815
Integrated Intake and Referral (at Benefits and Resource Hub)	Program Intakes: 15,250
Office of Community Partnerships	Clients: 39,908 Enrollments: 101,966
Congregate Meals	Clients: 16,741
Community Service Centers	Clients: 14,713
Home-Delivered Meals	Clients: 6,895



DAS Highlights

In-Home Supportive Services

- Shortage of home care workers
- Challenges to building capacity in contract mode IHSS
- Bargaining underway for new contract between the IHSS Public Authority and IHSS independent providers (through SEIU Local 2015)
 - Current contract ends June 30, 2023
 - Results will impact City's share of cost in IHSS program

Adult Protective Services

 Home Safe program continuation and expansion - \$3.4 M new State funds to be spent by FY 24-25

Public Conservator, Public Guardian and Representative Payee

- All three of these divisions expect to be impacted by the State's new
 CARE Court framework to launch in SF in October 2023
 - Timing of impacts and new staff requirements under evaluation



DAS Highlights

Office of Community Partnerships

- Continue to adapt to challenges of Covid-19 pandemic
 - End of emergency declarations
- New State funding for nutrition and technology programming
- Online Resource Directory
- Intergenerational programming
- Dignity Fund Service and Allocation Plan
- Disability Community Cultural Center (DCCC) update

Benefits and Resource Hub

- Recognized by CDA for no-wrong-door, person-centered practices
- Planning for CalSAWS
- Civic Bridge strategic plan implementation



DAS FY23-24 & FY24-25 Budget Timeline

- Dec 16 Mayor's Budget Instructions Released
- Feb 1 DAS Commission First Meeting
- Feb 16 DAS Commission Second Meeting
- Feb 21 Agency Proposed Budget due to Mayor
- June 1 Mayor submits budget to Board of Supervisors
- June Board of Supervisors Budget Committee Hearings
- July Budget Considered at Board of Supervisors

